County Health
Rankings & Roadmaps
Building a Culture of Health, County by County

# HOW DOES CIVIC PARTICIPATION INFLUENCE HEALTH?

October 19, 2021

countyhealthrankings.org





1





# YOUR FACILITATORS TODAY



Ericka Burroughs-Girardi Senior Outreach Specialist CHR&R



Joanne Lee Collaborative Learning Director Healthy Places by Design



2

County Health Rankings & Roadmaps Building a Culture of Health, County by County

### **TODAY'S GUESTS**



Dawn Hunter
Director
Southeastern Region of the
Network for Public Health Law



Kim Irwin Executive Director Health by Design

Administrator
Indiana Public Health Association

The views of the speakers outside of County Health Rankings & Roadmaps are their own.









# **JOIN US FOR MORE DISCUSSION – TODAY!**

- ► When: Immediately following the webinar
- ▶ What: Interactive learning experience, opportunity to share ideas and ask questions
- ► How: Videoconference and/or phone via Zoom
- ▶ Why: Deepen the webinar learning, allow further exploration



# WHAT IS CIVIC PARTICIPATION?

participating in activities that advance the public good









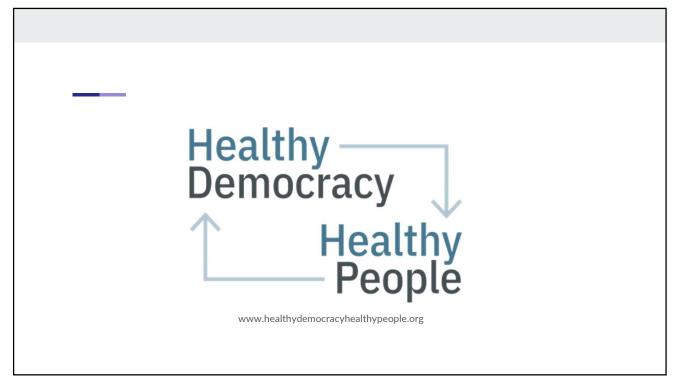
# **HEALTH BENEFITS**

- ► Civic group participation decreases social isolation.
- ▶ Voting is associated with better self-reported health.
- ► Volunteering is associated with better sense of well-being and emotional health.
- Older adult volunteers experience reduced cognitive decline.
- Civically engaged adults report more physical activity.









# Organizing to Build Civic Muscle Organize people and communities Organize narrative, knowledge, data Organize resources across places and systems

# **Organizing Narrative:**

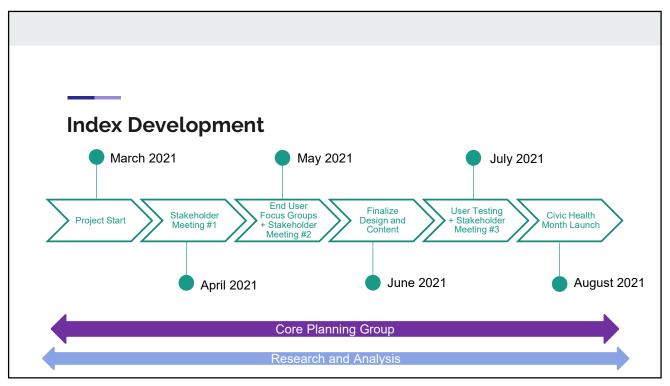
Health focus areas that have a relationship with civic engagement or voting

- Self-rated health & mental health
- Self-reported chronic health condition
- Self-reported disability preventing work
- Disability status
- Use of healthcare services
- Health risk behaviors like smoking
- Life expectancy & mortality rates
- Income level
- Education level
- Neighborhood safety


13

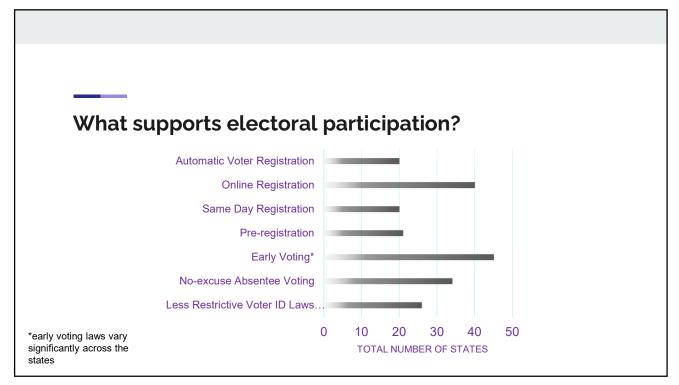
# State health metrics sorted by Cost of Voting (averages)

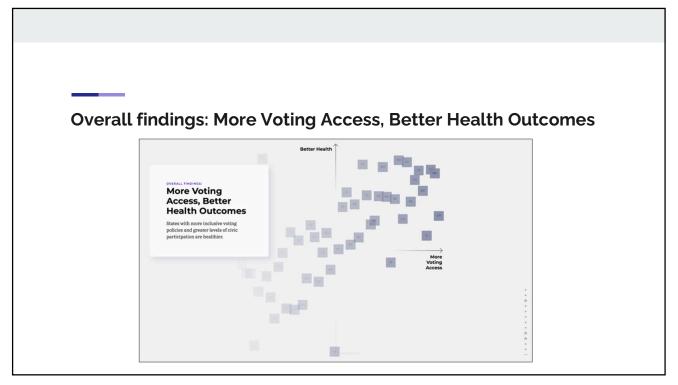
	Voter Turnout 2020 General Election		Poor Mental Health Days in Last 30 Days	Adults Receiving Disability Benefits	Uninsured	,	Chronic Disease Prevalence	Premature Mortality (YPPL)	Infant Mortality Rate	Poverty
Top 15 States	71.7%	84.7%	4.15	4.34%	10.27%	305.70	8.85%	6588	5.43	10.38%
US Average	66.8%	82.7%	4.3	4.7%	11%	277.8	9.5%	7350	5.67	12.2%
Bottom 15 States	64.0%	80.7%	4.71	5.95%	15.04%	238.56	11.49%	8901	6.52	13.46%

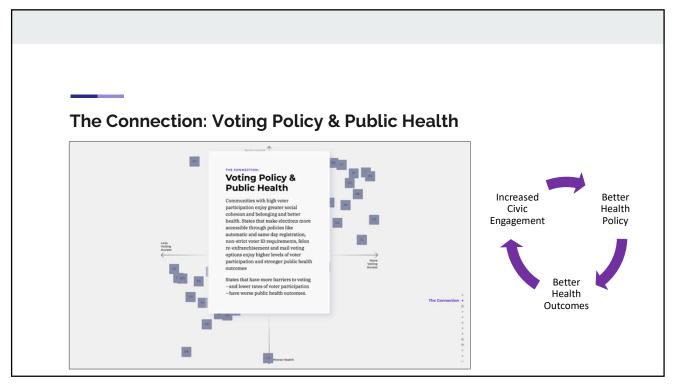


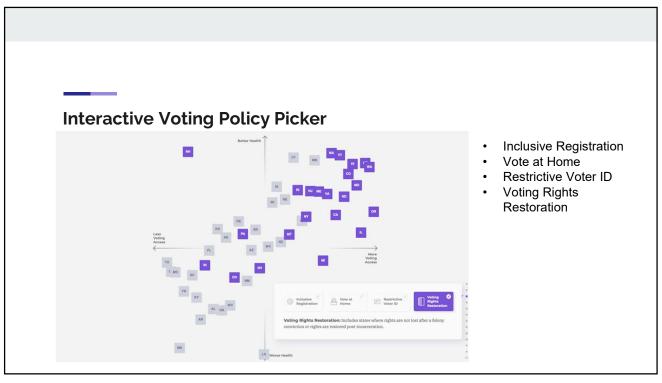




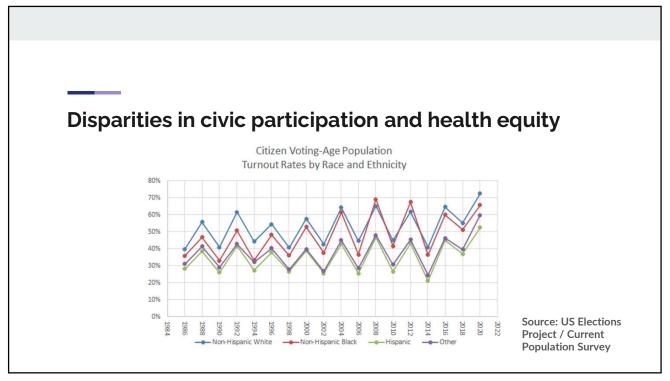


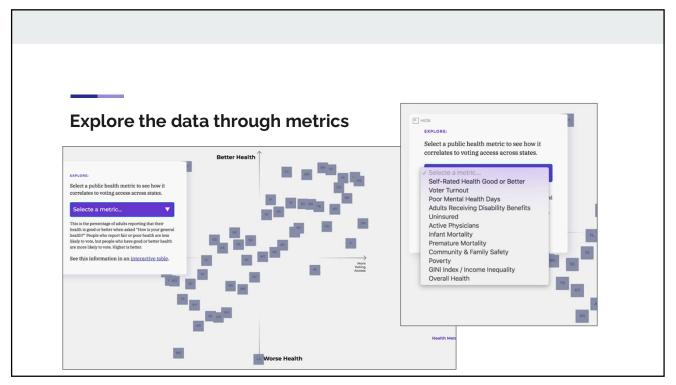












# Explore the data through state picker: two views



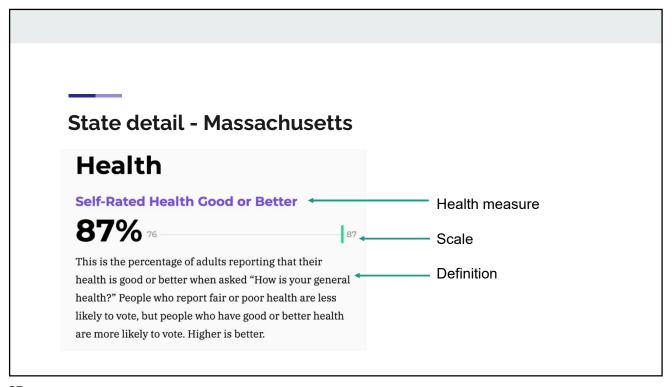
25

# State landing page (second view) Example: Massachusetts



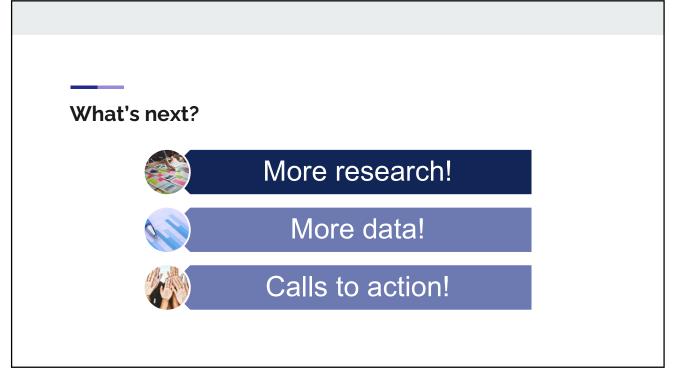
#### Includes:

- Primary metrics Cost of Voting Index and Overall Health
- Voting policies
- Civic participation (turnout and registration)
- All of the health metrics









"Voting is basically the ball game. It's the most important public health intervention any of us can do."

Dr. Georges Benjamin,
 American Public Health Association

31

# About Health by Design Health by Design works at the intersection of the built environment and public health, collaborating across sectors and disciplines to

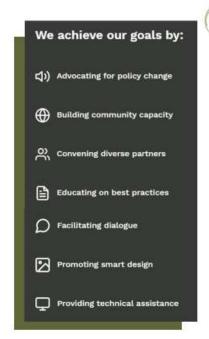
the built environment and public health, collaborating across sectors and disciplines to ensure Indiana communities have neighborhoods, public spaces and transportation infrastructure that promote active living for all.



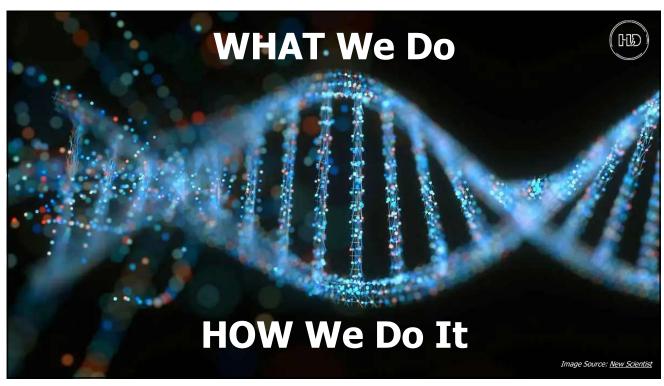








CEL



# **CIVIC INFRASTRUCTURE**



Shifting social norms

Strengthening the base of support

Increasing organizational and community capacity


**Building alliances** 

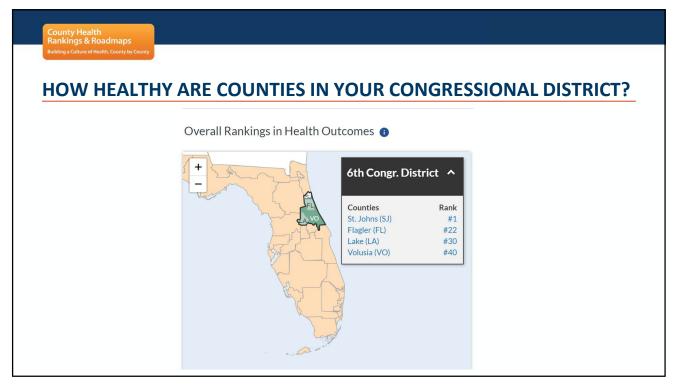
Adding & improving policy, systems, or environmental changes













# **POLL**

- My understanding of how civic participation can influence health has
  - Significantly improved.
  - Moderately improved.
  - A little improved.
  - Not improved.

39



County Health
Rankings & Roadmaps
Building a Culture of Health, County by County



# WE WANT TO HEAR FROM YOU!

Click the link to answer a few questions about today's webinar

41

County Health Rankings & Roadmaps Building a Culture of Health, County by County

# **JOIN US FOR OUR UPCOMING WEBINAR!**

Empowering Young People to Create Change
November 16, 2021

Register at countyhealthrankings.org/webinars



Kevin Martin Geography Teacher KIPP Delta Middle School West Helena, AR



Celine Bernhardt-Lanier CEO Log Off Movement





## JOIN ME AT APHA'S ANNUAL MEETING

County Health Rankings & Roadmaps Booth #417

43



# ...& MUCH MORE ON THE CHR&R WEBSITE



• Facebook.com/CountyHealthRankings



Follow @CHRankings



• Sign up for our newsletter CountyHealthRankings.org/subscribe



A Robert Wood Johnson Foundation program



www.healthyplacesbydesign.org

# **JOIN US FOR MORE DISCUSSION – TODAY!**

- ► When: Immediately following the webinar
- What: Interactive learning experience, opportunity to share ideas and ask questions
- ► **How:** Videoconference and/or phone via Zoom
- ► Why: Deepen the webinar learning, allow further exploration



Post-Webinar Discussion Group

45

County Health Rankings & Roadmaps



# **THANK YOU!**

Visit us at www.countyhealthrankings.org